

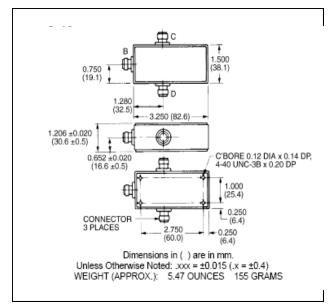
180° Two-Way Power Divider, 5 - 1000 MHz

Rev. V2

Features

- **Broadband Frequency Range**
- Low Loss Less Than 1.3 dB Max
- VSWR 1.4:1 Max

C-19



Guaranteed Specifications: From -55°C to +85°C

Frequency Range		5-1000 MHz
Insertion Loss (less coupling)	5-100 MHz 100 -1000 MHz	0.7 dB Max 1.4 dB Max
Isolation	5-100 MHz 100 -1000 MHz	20 dB Min 25 dB Min
Amplitude Balance	5-100 MHz 100 -1000 MHz	0.2 dB Max 0.5 dB Max
VSWR (All Ports)		1.4:1 Max
Phase Balance	5-100 MHz 100 -1000 MHz	5° Max 2.5° Max

Operating Characteristics

Parameter	Absolute Maximum
Impedance	50 Ohms Nominal
Maximum Power Rating Or Input Power	2.0 Watt Max
Internal Load Dissipation	0.5 Watt Max
Environmental	

^{*} All specifications apply with 50 ohm source and load impedance.

[•] India Tel: +91.80.4155721

North America Tel: 800.366.2266 • Europe Tel: +353.21.244.6400 • China Tel: +86.21.2407.1588

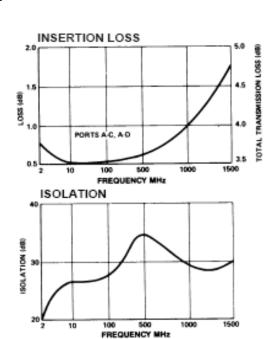
ADVANCED: Data Sheets contain information regarding a product M/A-COM Technology Solutions is considering for development. Performance is based on target specifications, simulated results, and/or prototype measurements. Commitment to develop is not guaranteed.

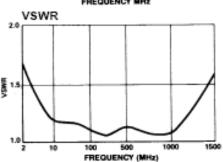


180° Two-Way Power Divider, 5 - 1000 MHz

Rev. V2

Typical Performance Curves





Ordering Information

Part Number	Package
H-81-4 N	Connectorized
H-81-4 SMA	Connectorized
H-81-4 TNC	Connectorized
H-81-4 BNC	Connectorized

Functional Diagram

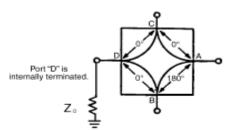


Figure 1. 2-way, In-Phase (180°) Power Divider/Summer, or ISO-T

[•] India Tel: +91.80.4155721 • China Tel: +86.21.2407.1588 Visit www.macomtech.com for additional data sheets and product information.